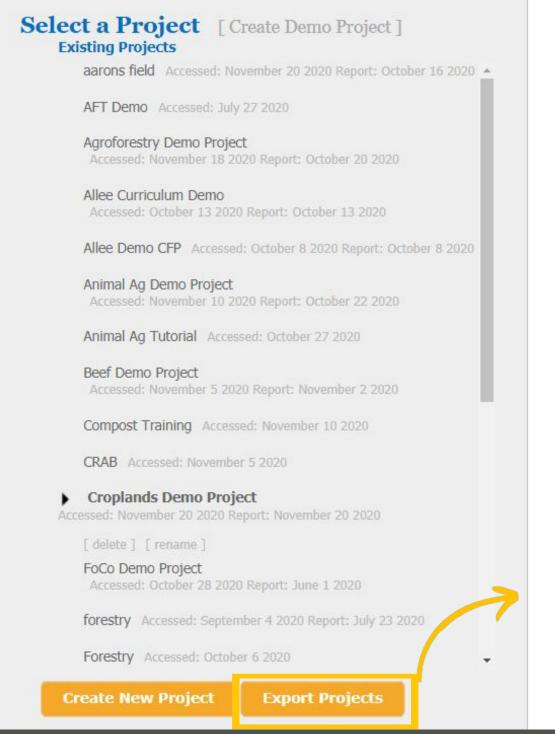
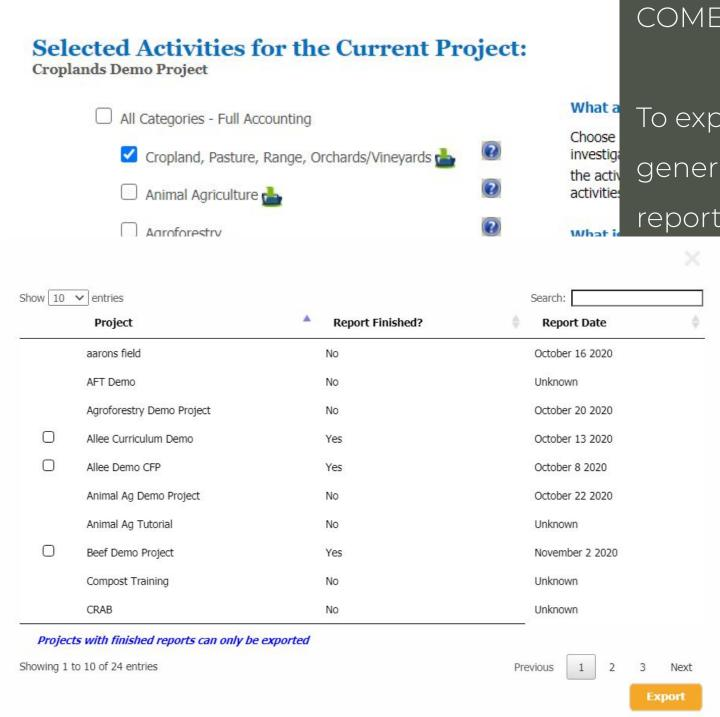
Exporting

Projects





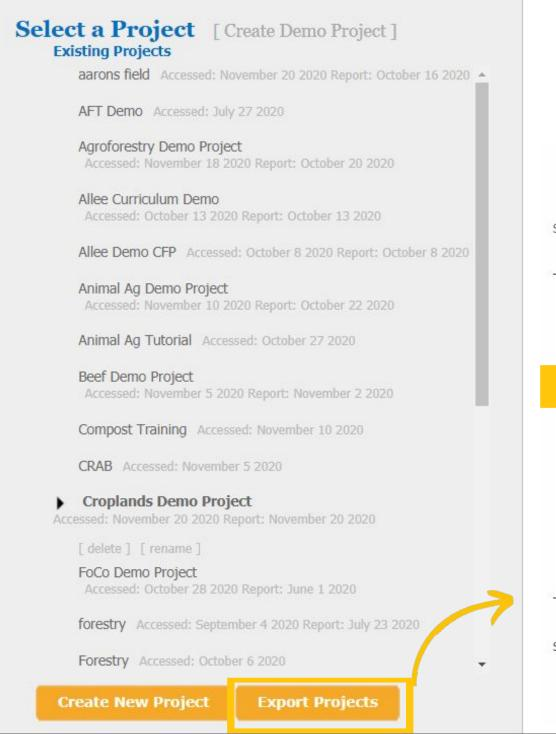
Select **Export Projects** at the bottom of the *Existing Projects* pane on the COMET-Farm Tool page.

To export a project, you must have generated a report. Projects where a report has been generated will display a

white check box to the left of the project title and a yes in the second column.

Exporting

Projects



Select the project(s) you would like to export and then select **Export** in the bottom right corner of the window.

Selected Activities for the Current Project:

What a

Choose Cropland, Pasture, Range, Orchards/Vineyards investiga Show 10 ∨ entries Search: Report Finished? Project Report Date aarons field October 16 2020 AFT Demo Unknown No Agroforestry Demo Project October 20 2020 No Allee Curriculum Demo Yes October 13 2020 Allee Demo CFP Yes October 8 2020 Animal Ag Demo Project No October 22 2020 Animal Ag Tutorial Unknown No Beef Demo Project Yes November 2 2020 Unknown Compost Training No CRAB No Unknown Projects with finished reports can only be exported Showing 1 to 10 of 24 entries 1 row selected 3 Next Previous

Croplands Demo Project

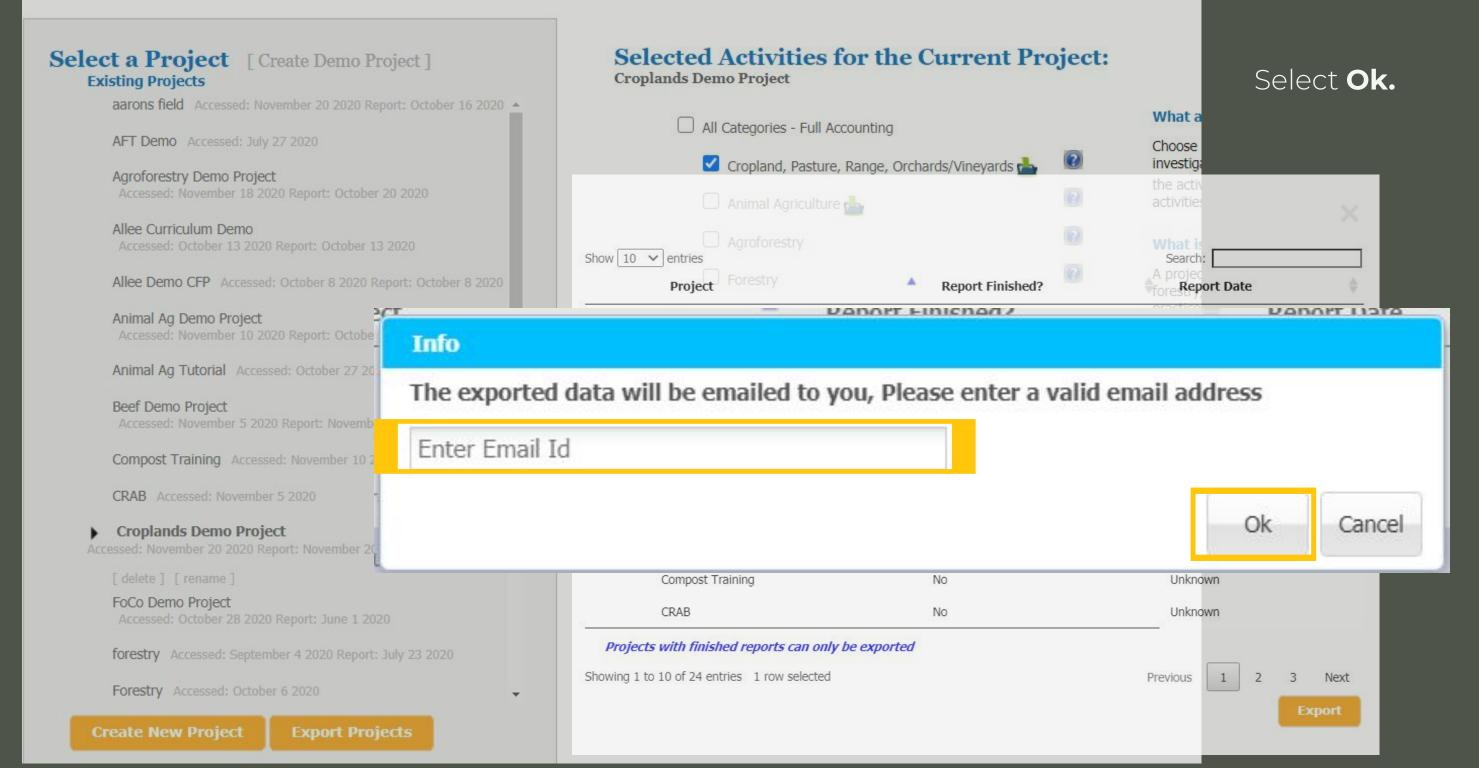
All Categories - Full Accounting

Note: You can select more than one project to export.

If you have more than one page of projects, use the **Next/Previous** button(s) at the bottom to navigate through your projects.

Exporting

Projects



Enter a **valid email address** you would like to send the projects to.

Depending on the size and number of projects exported, this process can take a few moments.